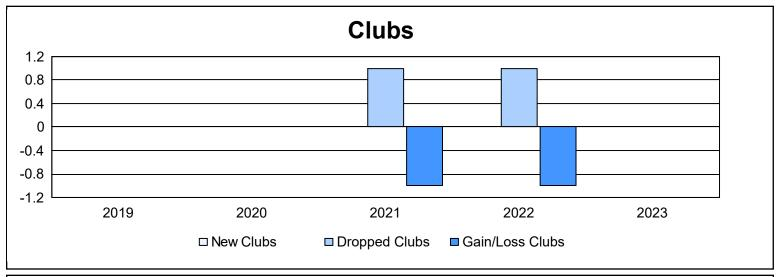
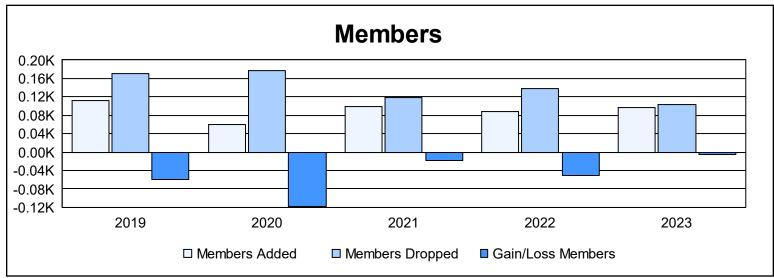
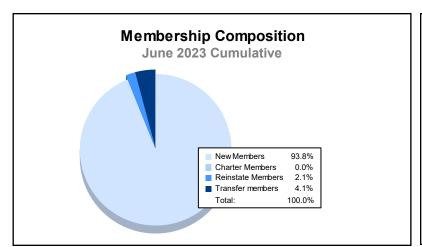
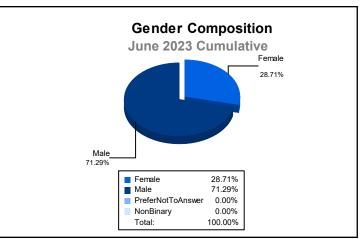
District 26 M2 As of June 2023 Cumulative

Year	New Clubs	Dropped Clubs	Gain/ Loss Clubs	New Members	Charter Members	Reinstate Members	Transfer Members	Total Member Added	Total Members Dropped	Gain/ Loss Members
2018-2019	0	0	0	94	0	17	1	112	171	-59
2019-2020	0	0	0	47	0	7	6	60	178	-118
2020-2021	0	1	-1	91	0	6	2	99	118	-19
2021-2022	0	1	-1	80	0	5	3	88	139	-51
2022-2023	0	0	0	91	0	2	4	97	103	-6
Average	0	0	0	81	0	7	3	91	142	-51









MBR0065 Page 2 of 2 10/6/2023 2:52:31PM